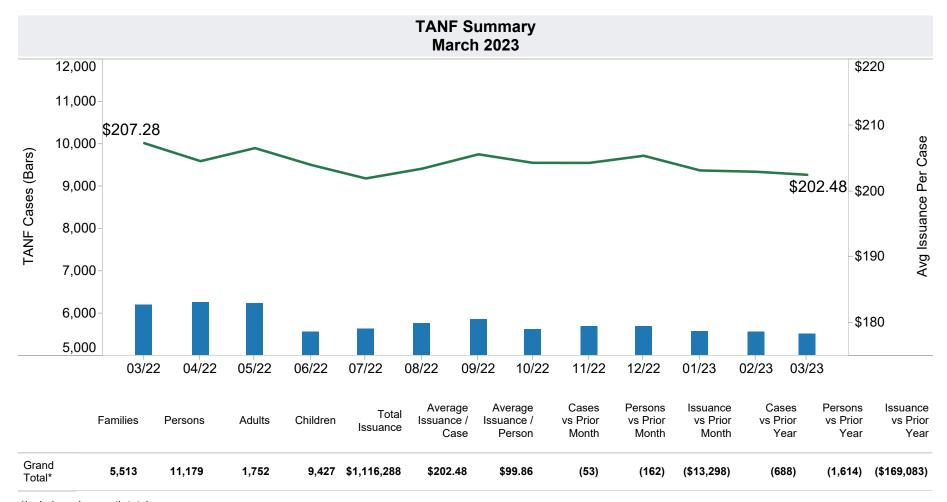


Your Partner For A Stronger Arizona

## Family Assistance Administration STATISTICAL BULLETIN March 2023

<a href="mailto://des.az.gov/reports">https://des.az.gov/reports</a>

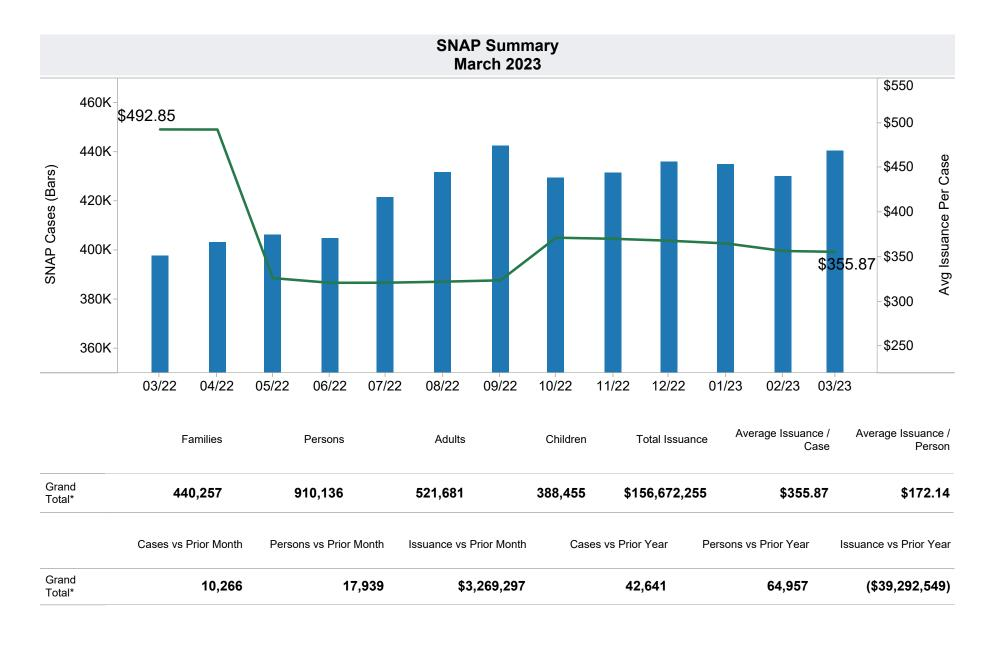


<sup>\*</sup>Includes prior month totals

Excludes	Includes		
Crent Diversion totals of: 107	TANF Child Only: 3,565 Cases; 5,920 Children; \$704,797		
Grant Diversion totals of: 197 Cases; \$146,439	Unemployed Two Parent Program: 49 Cases; 217 Recipients; \$17,239		

## Tribal

Tribe	Cases	Recipients	Payments
Норі	41	103	\$9,556
Pascua Yaqui	82	248	\$26,121
Salt River	21	75	\$7,286
Grand Total	144	426	\$42,963

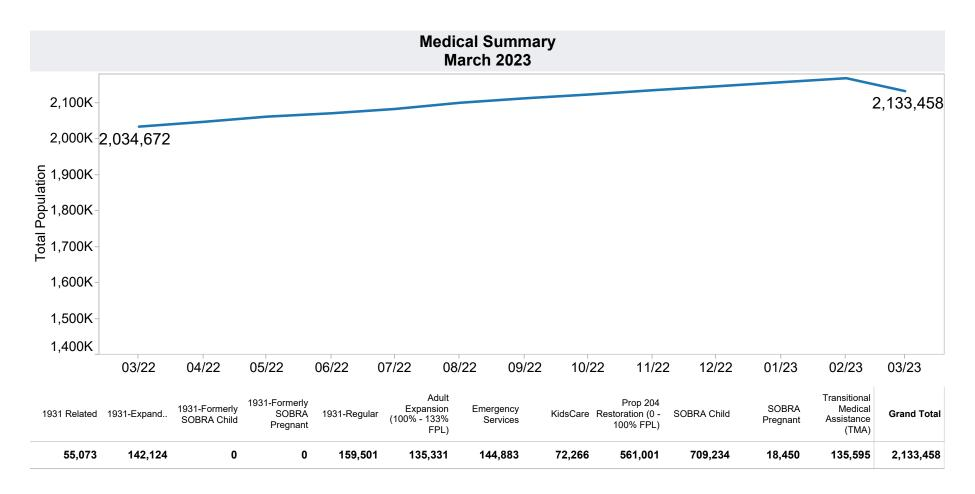


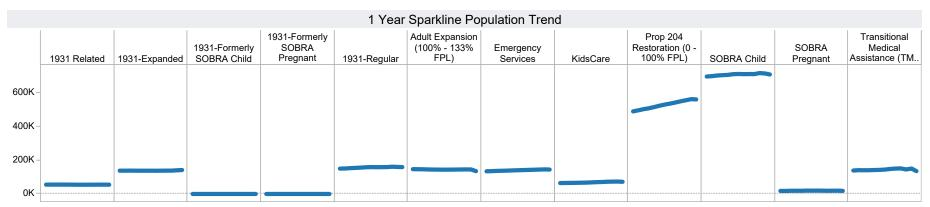
<sup>\*</sup>Includes prior month totals. (2/19 SNAP benefits paid out in 1/19 are included in 2/19 numbers.)

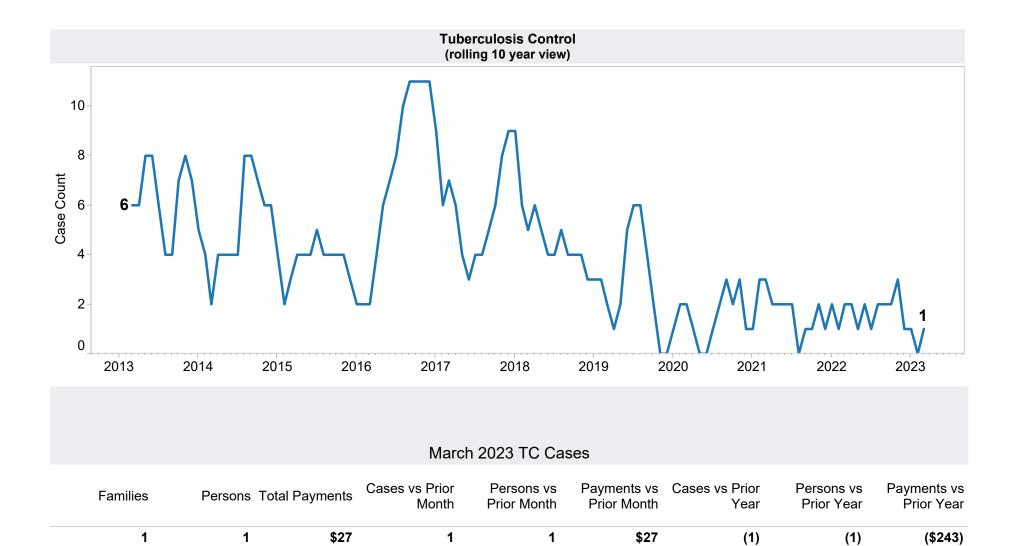
FF Coronavirus Response Act - H.R. 6201 adjustments:

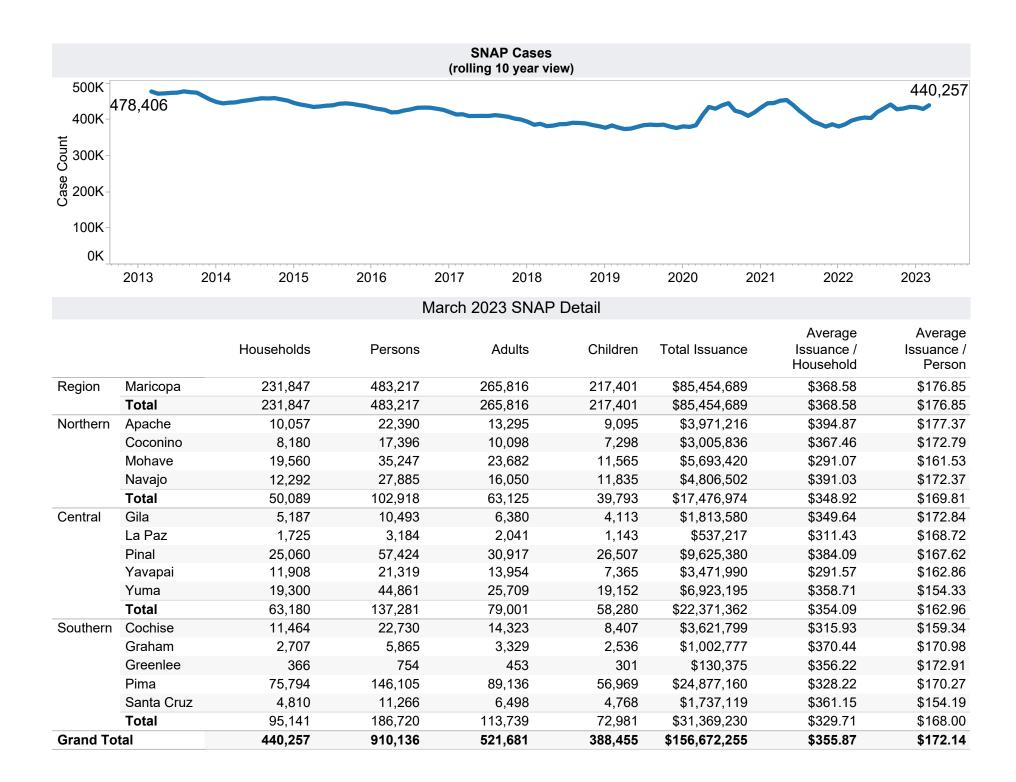
<sup>-</sup> Includes: SNAP Households received a minimum EA benefit of \$95 beginning in April 2021 and ending April 2022. The decrease in Total Issuance and Average Issuance per Case in May 2022 is due to emergency allotment benefits ending in April 2022. The increase in Total Issuance and Average Issuance per Case in October 2022 is due to Cost-of-Living Adjustment.

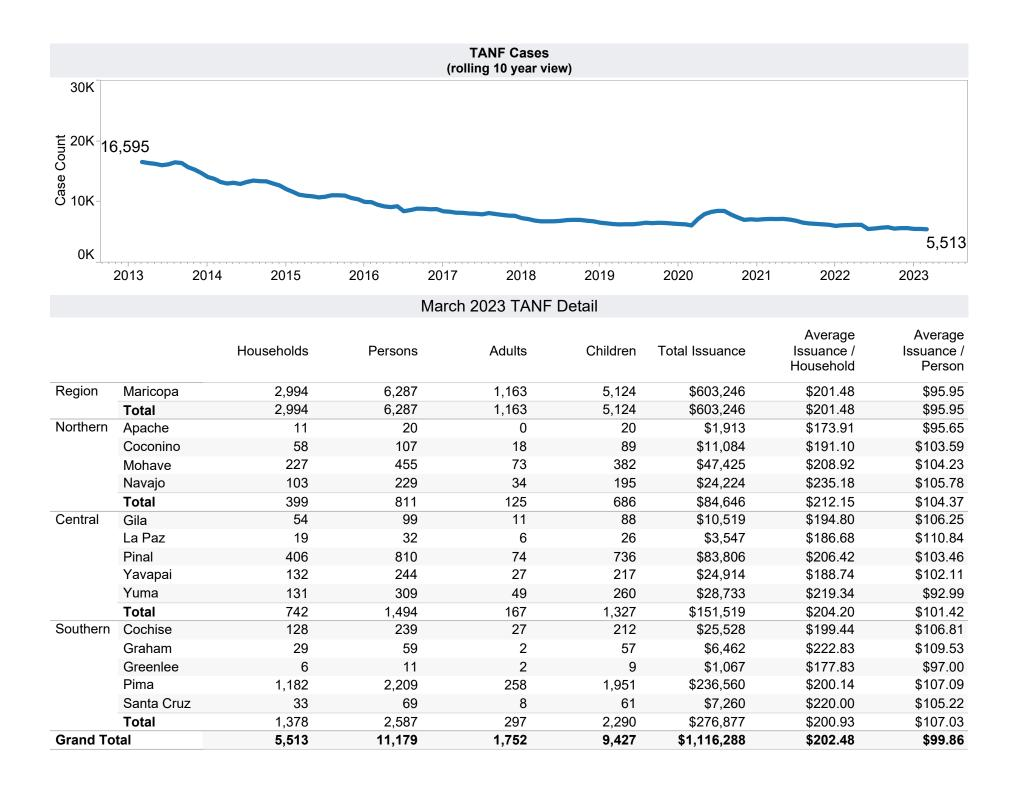
<sup>-</sup> Excludes: P-EBT (Pandemic School Meals Replacement and Child Care Replacement) Program benefits are not SNAP benefits and are excluded. \$782 issued, 2 families, and 2 children for this month. P-EBT families also receiving SNAP are included in families, persons, and children, but benefits issued are excluded.











**TANF Cash Assistance Grant Diversions** 

	TANT Cash Assistance Grant Diversions				
	Households	Households Received Cash Assistance	% Households Received Cash Assistance		
Month	Received Diversion Payment	Within 180 days (1)	Within 180 days (1)		
Jul-2016	891	61	6.8%		
Aug-2016	981	79	8.1%		
Sep-2016	880	69	7.8%		
Oct-2016	803	71	8.8%		
Nov-2016	693	78	11.3%		
Dec-2016	752	57	7.6%		
Jan-2017 Feb-2017	621 517	61 43	9.8% 8.3%		
Mar-2017	581	50	8.6%		
Apr-2017	661	57	8.6%		
May-2017	749	81	10.8%		
Jun-2017	762	69	9.1%		
Jul-2017	803	55	6.8%		
Aug-2017	901	48	5.3%		
Sep-2017	797	52	6.5%		
Oct-2017	726	47	6.5%		
Nov-2017	648	35	5.4%		
Dec-2017	721	51	7.1%		
Jan-2018	526	54	10.3%		
Feb-2018	469	40	8.5%		
Mar-2018	463 579	37	8.0%		
Apr-2018 May-2018	579 579	61 40	10.5% 6.9%		
Jun-2018	655	53	8.1%		
		47			
Jul-2018 Aug-2018	674 773	47 47	7.0% 6.1%		
Aug-2018 Sep-2018	678	36	5.3%		
Oct-2018	618	37	6.0%		
Nov-2018	617	43	7.0%		
Dec-2018	554	56	10.1%		
Jan-2019	485	32	6.6%		
Feb-2019	374	26	7.0%		
Mar-2019	392	32	8.2%		
Apr-2019	553	47	8.5%		
May-2019	610	46	7.5%		
Jun-2019	645	47	7.3%		
Jul-2019	656	40	6.1%		
Aug-2019	710	46	6.5%		
Sep-2019	602	32	5.3%		
Oct-2019	624	41	6.6%		
Nov-2019 Dec-2019	535 558	33 42	6.2% 7.5%		
Jan-2020	495	43	8.7%		
Feb-2020	454	33	7.3%		
Mar-2020	358	24	6.7%		
Apr-2020	565	33	5.8%		
May-2020	386	25	6.5%		
Jun-2020	197	18	9.1%		
Jul-2020	166	15	9.0%		
Aug-2020	250	22	8.8%		
Sep-2020	294	24	8.2%		
Oct-2020	387	22	5.7%		
Nov-2020	384	27	7.0%		
Dec-2020	360	19	5.3%		
Jan-2021 Feb-2021	259	18	6.9%		
Mar-2021	228 166	8 13	3.5% 7.8%		
Apr-2021	146	4	2.7%		
May-2021	175	9	5.1%		
Jun-2021	196	10	5.1%		
Jul-2021	199	13	6.5%		
Aug-2021	197	15	7.6%		
Sep-2021	229	18	7.9%		
Oct-2021	233	17	7.3%		
Nov-2021	190	14	7.4%		
Dec-2021	294 213	22 16	7.5% 7.5%		
Jan-2022	242	26	10.7%		
Jan-2022 Feb-2022		15	8.7%		
Feb-2022	173				
Feb-2022 Mar-2022	173 194	13			
Feb-2022			6.7% 5.9%		
Feb-2022 Mar-2022 Apr-2022	194	13	6.7%		
Feb-2022 Mar-2022 Apr-2022 May-2022 Jun-2022 Jul-2022	194 239 218 227	13 14 8 16	6.7% 5.9% 3.7% 7.0%		
Feb-2022 Mar-2022 Apr-2022 May-2022 Jun-2022 Jul-2022 Aug-2022	194 239 218 227 292	13 14 8 16 19	6.7% 5.9% 3.7% 7.0% 6.5%		
Feb-2022 Mar-2022 Apr-2022 May-2022 Jun-2022 Jul-2022 Aug-2022 Sep-2022	194 239 218 227 292 311	13 14 8 16	6.7% 5.9% 3.7% 7.0%		
Feb-2022 Mar-2022 Apr-2022 May-2022 Jun-2022 Jul-2022 Aug-2022 Sep-2022 Oct-2022	194 239 218 227 292 311 229	13 14 8 16 19	6.7% 5.9% 3.7% 7.0% 6.5%		
Feb-2022 Mar-2022 Apr-2022 May-2022 Jun-2022 Jul-2022 Aug-2022 Sep-2022 Oct-2022 Nov-2022	194 239 218 227 292 311 229 239	13 14 8 16 19	6.7% 5.9% 3.7% 7.0% 6.5%		
Feb-2022 Mar-2022 Apr-2022 May-2022 Jul-2022 Aug-2022 Sep-2022 Oct-2022 Nov-2022 Dec-2022	194 239 218 227 292 311 229 239 260	13 14 8 16 19	6.7% 5.9% 3.7% 7.0% 6.5%		
Feb-2022 Mar-2022 Apr-2022 May-2022 Jul-2022 Aug-2022 Sep-2022 Oct-2022 Nov-2022 Jan-2023	194 239 218 227 292 311 229 239 260 238	13 14 8 16 19	6.7% 5.9% 3.7% 7.0% 6.5%		
Feb-2022 Mar-2022 Apr-2022 May-2022 Jul-2022 Aug-2022 Sep-2022 Oct-2022 Nov-2022 Dec-2022	194 239 218 227 292 311 229 239 260	13 14 8 16 19	6.7% 5.9% 3.7% 7.0% 6.5%		

Note:
1. Updates are provided based on a 180-day lag